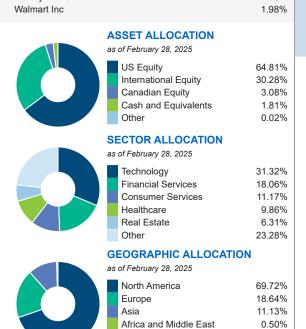
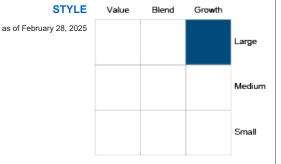


Based on 3 year standard deviation

### **TOP HOLDINGS**

as of February 28, 2025 Microsoft Corp 5.58% 4.80% **NVIDIA Corp** Amazon.com Inc 3.96% Apple Inc 3.80% Meta Platforms Inc CI A 2.76% JPMorgan Chase & Co 2.31% Alphabet Inc CI C 2.29% AstraZeneca PLC 2.06% Eli Lilly and Co 2.03%





Other

# CI Select Global Equity Fund Class A

523.61

The information contained in this profile is related to the index indicated above. As part of a BMO Life Assurance Company policy, you do not purchase units in this index or a legal interest in any security.

#### **OBJECTIVE**

This fund's objective is to obtain maximum long-term capital growth. It invests primarily in equity and equityrelated securities of established companies throughout the world that the portfolio advisor believes have good growth potential. The fund may make large investments in any country, including emerging markets or emerging industries of any market.

Global Equity	Fund Manager	Start Date
CI Global Asset Management	Matthew Strauss	06/10/2021
Jun 03, 1986		
2.45%		
	CI Global Asset Management Jun 03, 1986	CI Global Asset Management Matthew Strauss Jun 03, 1986

#### **COMPOUND RETURN**

Total Assets (\$ millions)

as of February 28, 2025

Period	1 Mth	3 Mth	6 Mth	1 Yr	3 Yr	5 Yr	10 Yr	Inception	
Designated Fund	-0.65%	3.67%	9.33%	18.88%	8.88%	12.77%	8.31%	6.64%	
Benchmark	-1.04%	3.01%	11.07%	21.78%	13.60%	14.22%	10.67%	8.70%	
Quartile	2	1	2	2	3	2	3	2	

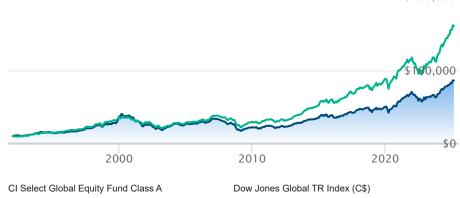
#### **CALENDAR RETURN**

as of February 28, 2025

Period	2024	2023	2022	2021	2020	2019	2018	2017	2016
Designated Fund	21.60%	12.91%	-14.74%	22.68%	14.28%	17.73%	-7.40%	15.01%	2.89%
Benchmark	26.84%	19.37%	-12.64%	17.62%	13.15%	21.41%	-1.79%	16.29%	5.18%
Quartile	2	3	3	1	2	3	3	2	3

## **GROWTH OF \$10,000**

Annual values as of February 28, 2025



The information contained on this page is related only to the designated fund or funds shown above. As part of a BMO Life Assurance Company policy, you do not purchase units in this designated fund or a legal interest in any security.

0.01%

Past performance is no quarantee of future performance. All returns are historical annual compounded total rates of return and reflect changes in yield and distributions reinvested. Managed Indexed, Managed Portfolios and Market Indexed accounts credit an interest amount mirroring the net rate of return of a specified underlying investment, less a BMO Life Assurance Company daily management fee. These rates of return do not reflect the current BMO Life Assurance Company management /universal life fee which must be taken into consideration when determining the net return earned on the account.

Information contained in this document is for illustrative purposes only and is subject to change without notice. The contents of this profile are provided for informational and educational purposes and are not intended to provide investment, tax or legal advice. While every effort has been made to provide accurate and complete information, BMO Life Assurance Company and Fundata Canada will not be held liable for any inaccuracies, errors or omissions in the information provided.



\$200,000